
One Difference! Instructions



The goal of this game to collect cards that match yours but with one difference. It's only a match if the cards are identical except for one thing.

- 1. Deal all the cards and take turns placing a card in the center of the table.
- **2.** The first person to play a card with only one difference gets to keep the card in the center.
- **3.** The group decides if it's a real One Difference! match.
- **4.** Play until there are no more matches to be made.
- **5.** The person who collects the most cards wins.



Making Sense of SCIENCE

©2018 WestEd. All rights reserved.




Teacher Note: Provide all One Difference! cards

One Difference! Instructions



The goal of this game to collect cards that match yours but with one difference. It's only a match if the cards are identical except for one thing.

- 1. Deal all the cards and take turns placing a card in the center of the table.
- **2.** The first person to play a card with only one difference gets to keep the card in the center.
- 3. The group decides if it's a real One Difference! match.
- **4.** Play until there are no more matches to be made.
- 5. The person who collects the most cards wins.




One Difference! Instructions Beginner



The goal of this game to find pairs of cards that only have one difference.

- 1. Deal all the cards.
- **2.** Take turns placing a card in the center of the table.
- **3.** If you think you have a card with only one difference, place it in the center of the table.
- **4.** Together decide the cards played are real One Difference! matches.
- **5.** Play until there are no more matches to be made.



Making Sense of SCIENCE

©2018 WestEd. All rights reserved.




Teacher Note: Provide only 3 of the One Difference! cards

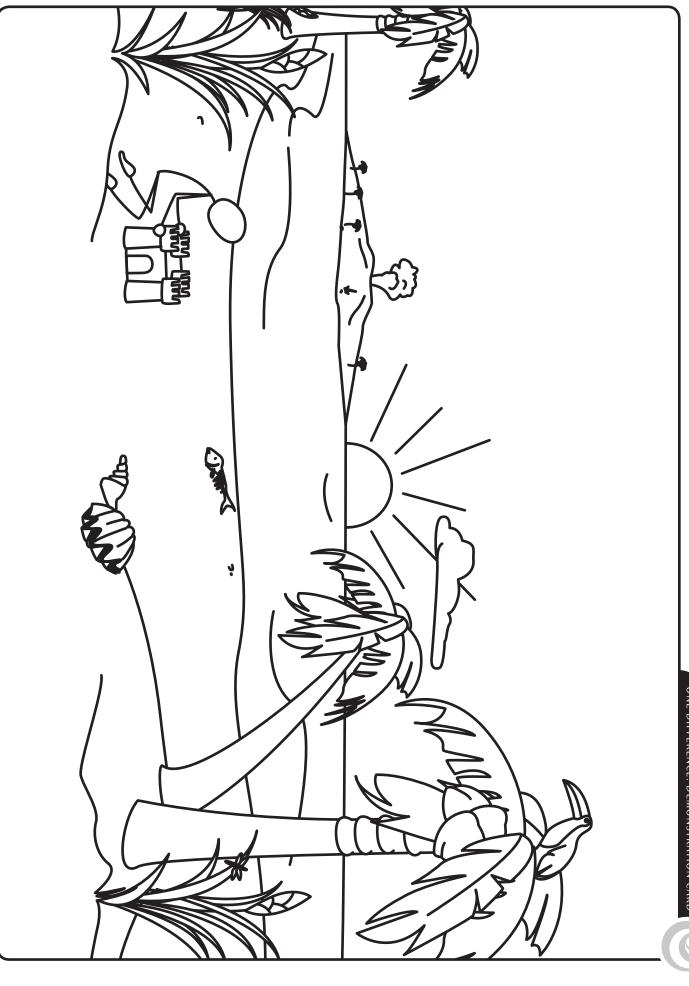
One Difference! Instructions BEGINNER

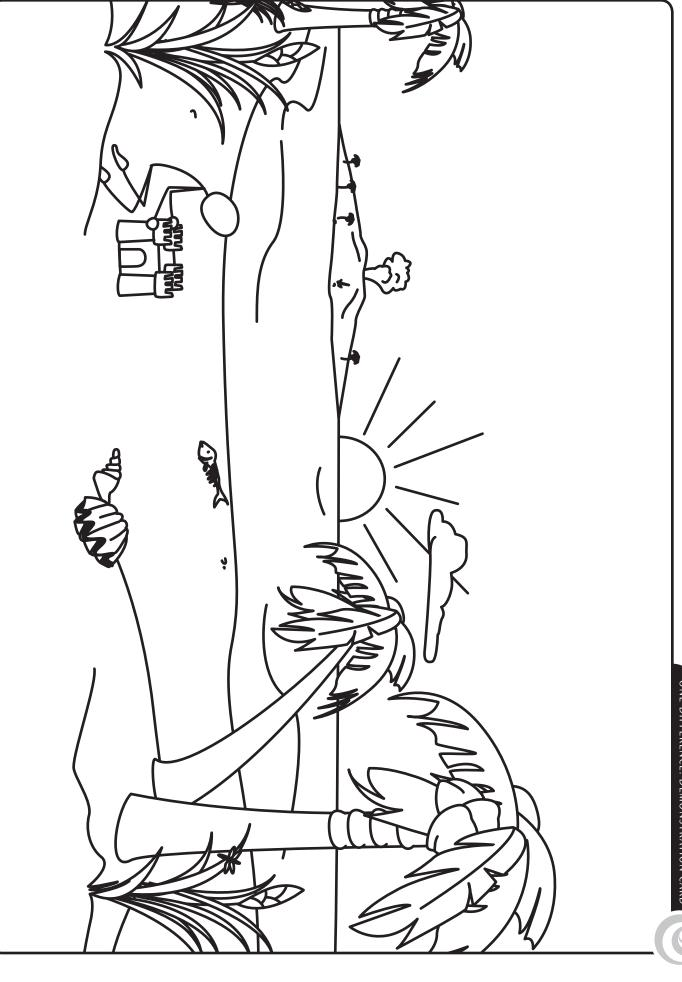


The goal of this game to find pairs of cards that only have one difference.

- 1. Deal all the cards.
- **2.** Take turns placing a card in the center of the table.
- **3.** If you think you have a card with only one difference, place it in the center of the table.
- **4.** Together decide the cards played are real One Difference! matches.
- 5. Play until there are no more matches to be made.

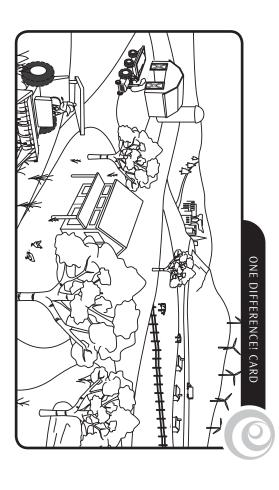




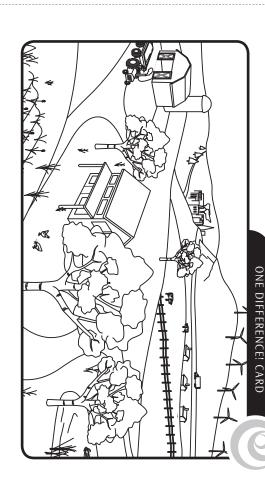




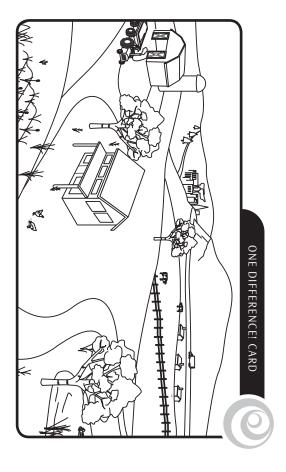
Making Sense of SCIENCE Grade 5 Systems



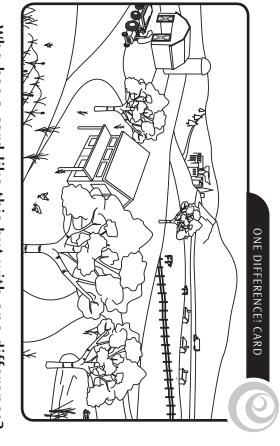
Who has a card like this but with one difference?




Who has a card like this but with one difference?




Who has a card like this but with one difference?




Who has a card like this but with one difference?







Who has a card like this but with one difference?



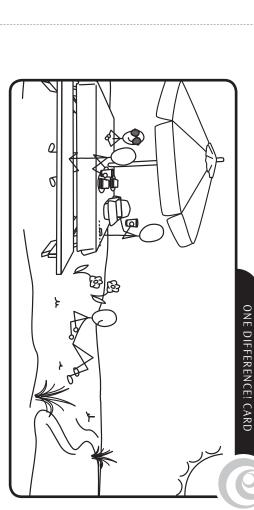
Who has a card like this but with one difference?




Who has a card like this but with one difference?



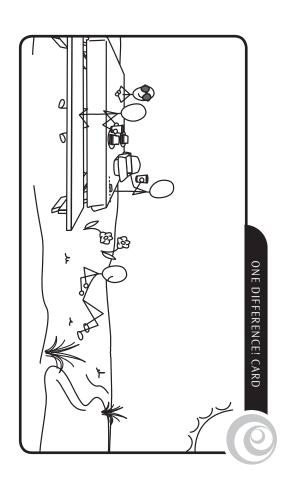
Who has a card like this but with one difference?



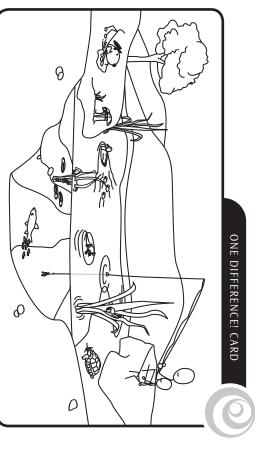
Who has a card like this but with one difference?



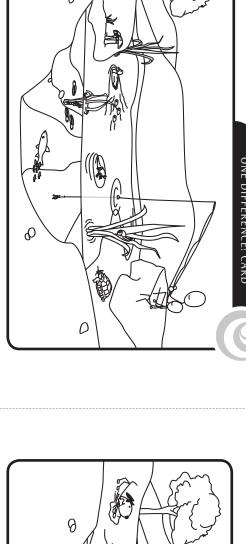
Who has a card like this but with one difference?



Who has a card like this but with one difference?



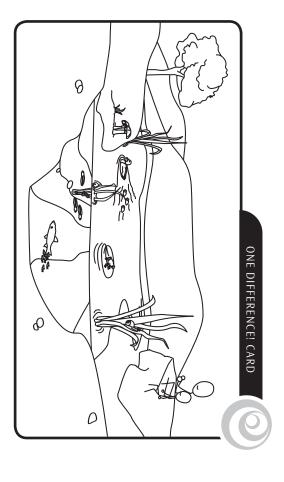
Who has a card like this but with one difference?



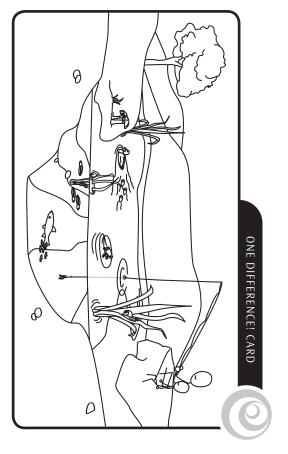
0

ONE DIFFERENCE! CARD


Who has a card like this but with one difference?



Who has a card like this but with one difference?

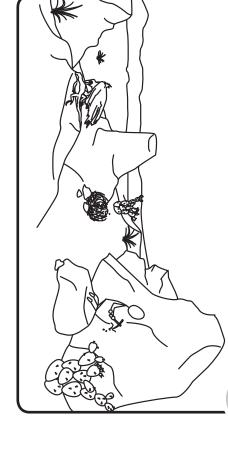


Who has a card like this but with one difference?




ONE DIFFERENCE! CARD

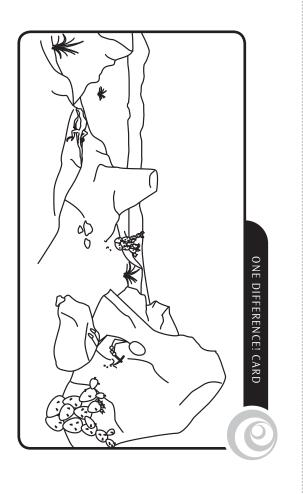
Who has a card like this but with one difference?



Who has a card like this but with one difference?



Who has a card like this but with one difference?



Who has a card like this but with one difference?